



## UNIVERSITY OF CAMBRIDGE INTERNATIONAL EXAMINATIONS International General Certificate of Secondary Education

CANDIDATE NAME								
CENTRE NUMBER					CANDI NUMBI			

**MATHEMATICS** 

0580/32

Paper 3 (Core) May/June 2011

2 hours

Candidates answer on the Question Paper.

Additional Materials: Electronic calculator

Electronic calculator Geometrical instruments
Mathematical tables (optional) Tracing paper (optional)

## READ THESE INSTRUCTIONS FIRST

Write your Centre number, candidate number and name on all the work you hand in.

Write in dark blue or black pen.

You may use a pencil for any diagrams or graphs.

Do not use staples, paper clips, highlighters, glue or correction fluid.

DO NOT WRITE IN ANY BARCODES.

Answer all questions.

If working is needed for any question it must be shown below that question.

Electronic calculators should be used.

If the degree of accuracy is not specified in the question, and if the answer is not exact, give the answer to three significant figures. Give answers in degrees to one decimal place.

For  $\pi$  , use either your calculator value or 3.142.

At the end of the examination, fasten all your work securely together.

The number of marks is given in brackets [ ] at the end of each question or part question.

The total of the marks for this paper is 104.

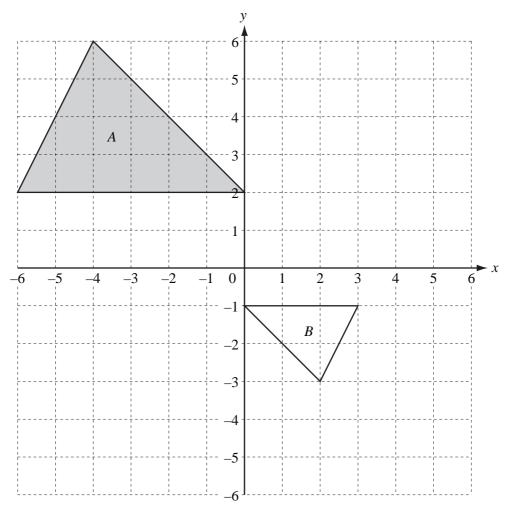


1			ys 3000 square metres of land for a house and garden. den is divided into areas for flowers, vegetables and grass.	
	Не	divid	les the land in the following ratio.	
			house: flowers: vegetables: $grass = 4:7:8:5$	
	(a)	(i)	Show that the area of land used for flowers is 875 m <sup>2</sup> .	
			Answer(a)(i)	
			[2]	
		(ii)	Calculate the area of land used for the house.	
			Answer(a)(ii) $\dots$ m <sup>2</sup> [2]	l
	(b)	Wr	ite down the fraction of land used for vegetables.	
	(2)		re your answer in its simplest form.	
			Answer(b)[2]	

(c)	During the first year Falla plants flowers in 64% of the 875 m <sup>2</sup> .	For Examiner's
	Calculate the area he plants with flowers.	Use
	$Answer(c) \qquad \qquad m^2  [2]$	
(d)	Falla sells some of the vegetables he grows. These vegetables cost \$85 to grow. He sells them for \$105.	
	Calculate his percentage profit.	
	Answer(d) % [3]	
(e)	To buy the land Falla borrowed \$5000 at a rate of 6.4% <b>compound</b> interest for 2 years.	
	Calculate the <b>total</b> amount he pays back at the end of the 2 years. Give your answer correct to the nearest dollar.	
	$Answer(e) \$ \qquad [3]$	

2

For Examiner's Use



The diagram shows two triangles drawn on a 1 cm square grid.

(a) (i) Describe fully the <b>single</b> transformation which maps triangle A onto triang	gle $B$ .
---	-----------

Answer(a)(i) [3]

(ii) Calculate the area of triangle A.

Answer(a)(ii)  $cm^2$  [2]

(iii) Find the perimeter of triangle A.

Answer(a)(iii) cm [1]

(b) Reflect triangle *A* in the *x*-axis.

Label the image *P*. [1]

(c) Rotate triangle A through 90° clockwise about (0, 0). Label the image Q. [2]

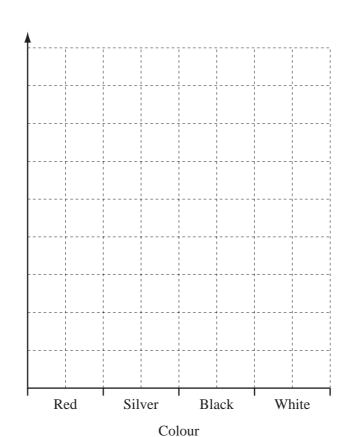
(d) Describe fully the **single** transformation which maps triangle *P* onto triangle *Q*.

*Answer(d)* [2]

3 The colours of 30 cars in a car park are shown in the frequency table.

Colour	Frequency
Red	5
Silver	15
Black	6
White	4

(a) Complete the bar chart to represent this information.



**(b)** Write down the mode.

Frequency

*Answer(b)* [1]

[3]

Red 5

4	<b>(a)</b> An	electrician is paid a fixed amount of \$12 and	d then \$6.50 fc	or each hour she works.	
	(i)	The electrician works for 7 hours.			
		Calculate how much she is paid for this wo	ork.		
			( ) ( )		
			nswer(a)(1) \$		[2]
	(ii)	The electrician works for $n$ hours.			
		Write down an expression, in terms of $n$ , for	or how much s	he is paid.	
		2	Answer(a)(ii)		[1]
	(iii)	The electrician is paid \$44.50 for her work			
		Calculate the number of hours she worked.			
		4	Inswer(a)(iii)		[2]
		Α	inswer (a)(III)		[4]
	<b>(b)</b> Sol	ve the simultaneous equations. $3x - y$	v = 22		
		5x + 3	y = 4		
		A	nswer(b) x =		
			<i>y</i> =		[3]

5 (a) The table below shows how many sides different polygons have.

Complete the table.

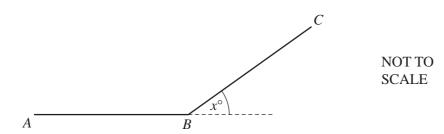
Name of polygon	Number of sides
	3
Quadrilateral	4
	5
Hexagon	6
Heptagon	7
	8

9

[3]

**(b)** Two sides, AB and BC, of a regular nonagon are shown in the diagram below.

Nonagon



(i) Work out the value of x, the exterior angle.

Answer(b)(i) x = [2]

(ii) Find the value of angle ABC, the interior angle of a regular nonagon.

Answer(b)(ii) Angle ABC = [1]

© UCLES 2011 0580/32/M/J/11 **[Turn over** 

Examiner's Use 6 The number of ice-creams sold in a shop each month is shown in the table.

Month	Jan	Feb	Mar	Apr	May	Jun	Jul	Aug	Sep	Oct	Nov	Dec
Number of ice-creams	1300	1200	1700	1800	2300	2500	2800	2600	1500	1600	1100	1900

For
Examiner's
Use

(a) (i) Find the range.

Answer(a)(i)	
--------------	--

(ii) Calculate the mean.

1(\(::\)	гот	1
Answer(a)(11)	   4	ı

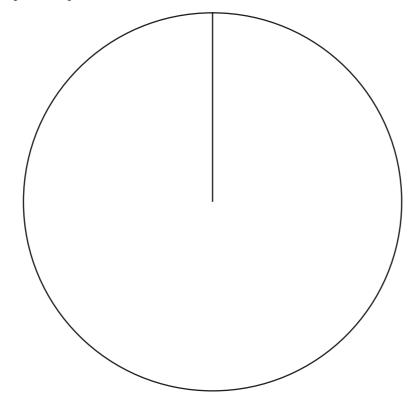
(iii) Find the median.

Answer(a)(iii)	[2]	1
Answer $(a)(111)$	   4	ı

**(b)** The numbers of chocolate, strawberry and vanilla ice-creams sold are shown in the table.

Flavour	Number of ice-creams	Pie chart sector angle
Chocolate	4200	140°
Strawberry	3600	
Vanilla	3000	

- (i) Complete the table by working out the sector angles for strawberry and vanilla. [3]
- (ii) Complete the pie chart below and label the sectors.



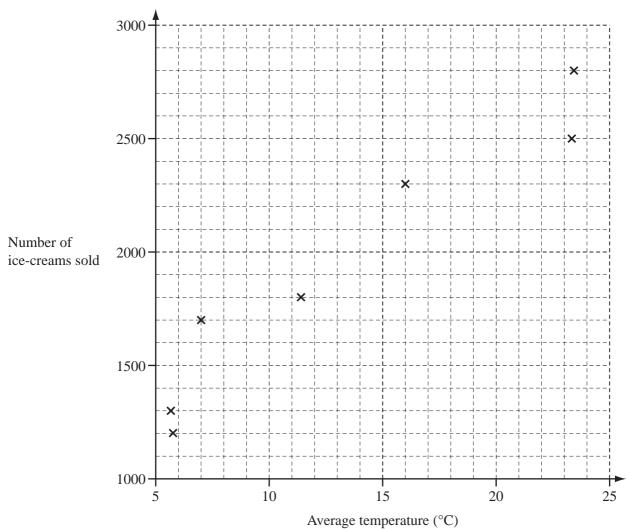
[2]

(c) The table shows the average temperature and the number of ice-creams sold each month.

For
Examiner's
Use

Month	Jan	Feb	Mar	Apr	May	Jun	Jul	Aug	Sep	Oct	Nov	Dec
Temperature (°C)	5.6	5.7	7.0	11.4	16.0	23.3	23.4	20.0	15.5	11.5	8.0	14.0
Number of ice-creams sold	1300	1200	1700	1800	2300	2500	2800	2600	1500	1600	1100	1900

(i) Complete the scatter diagram for the months August to December. The points for January to July are plotted for you.



(ii) What type of correlation does the scatter diagram show?

Answer(c)(ii) [1]

[2]

(iii) Write down a statement connecting the number of ice-creams sold to the average monthly temperature.

Answer(c)(iii) [1]

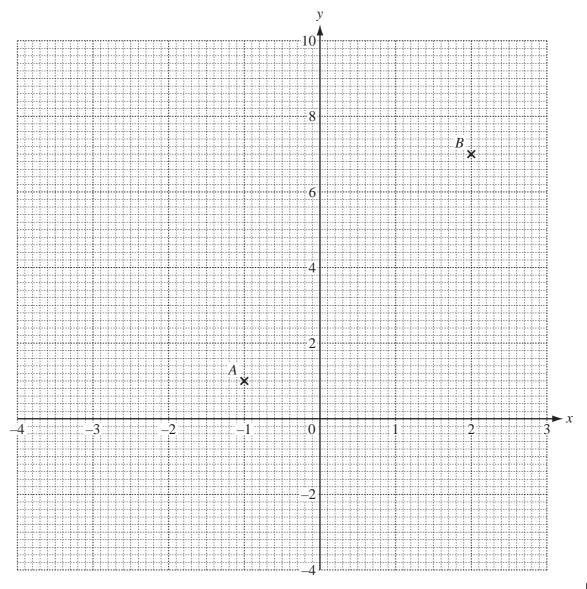
7 (a) The table shows some values of the function  $y = x^2 + x - 3$ .

х	-4	-3	-2	-1	0	1	2	3
у	9	3		-3		-1		9

[2]

(i) Complete the table.

(ii) On the grid, draw the graph of  $y = x^2 + x - 3$  for  $-4 \le x \le 3$ .



[4]

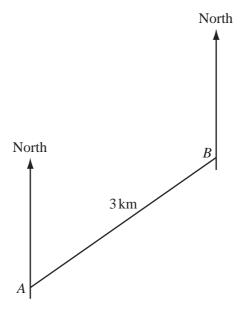
(iii) Use your graph to solve the equation  $x^2 + x - 3 = 0$ .

© UCLES 2011 0580/32/M/J/11

<b>(b)</b>	(i)	Draw the line of symmetry of the graph.	[1]				
	(ii)	Write down the equation of the line of symmetry.					
		Answer(b)(ii)	[1]				
(c)	Two	o points, $A$ and $B$ , are marked on the grid.					
	(i)	Draw the straight line through the points $A$ and $B$ extending it to the edges of the grid.	[1]				
	(ii)	Write down the co-ordinates of the points of intersection of this line with $y = x^2 + x - 3$ .					
1	(iii)	Answer(c) (ii)  (  ,  ,  )  and  (  ,  ,  ) Work out the gradient of the straight line through points $A$ and $B$ .	[2]				
		Answer(c)(iii)	[2]				
	(iv)	Write down the equation of the straight line through points A and B, in the form $y = mx$	+ <i>c</i> .				
		Answer(c)(iv) y =	[2]				

8 Manuel rows his boat from *A* to *B*, a distance of 3 kilometres. The scale diagram below shows his journey. 1 centimetre represents 0.5 kilometres.

For Examiner's Use



(a) (i) Measure the bearing of B from A.

Answer(a)(i)	Γ1
Answerianti	11

(ii) The journey from A to B takes him 30 minutes.

Calculate his average speed in kilometres per hour.

Answer(a)(ii) km/h [1]

[2]

**(b)** From B, Manuel rows 3.5 kilometres in a straight line, on a bearing of  $145^{\circ}$ , to a point C.

On the diagram, draw accurately this journey and label the point C.

(c)	(c) Manuel then rows from $C$ to $A$ .								
	(i)	Measure <i>CA</i> .							
	(ii)	Answe Work out the <b>actual</b> distance from $C$ to $A$ .	<i>r(c)</i> (i)		em [	[1]			
		Answer	<i>(c)</i> (ii)	l	cm [	[1]			
	(iii)	By measuring a suitable angle, find the bearing of	of A fro	m <i>C</i> .					
		Answer	<i>(c)</i> (iii)		. [	[1]			
(d)		yo buoys, $P$ and $Q$ , are on opposite sides of the line ch buoy is $2 \text{ km}$ from $A$ and $1.5 \text{ km}$ from $B$ .	AB.						
	(i)	On the diagram, construct and mark the position	s of P a	and $Q$ .	[2	[2]			
	(ii)	Measure the distance between $P$ and $Q$ .							
	(iii)		<i>:(d)</i> (ii)		cm [	[1]			
		Answer(	(d)(iii)	1	km [	[1]			

9

For Examiner's Use

<b>←</b> 60 cm <b>←</b>		NOT TO
	<b>†</b>	SCALE
	18 cm	
	<del> </del>	<b>.</b>
		T 18 cm
		<b>▼</b>

The diagram shows the net of a box.

(a) (i) Calculate the total surface area of the box.

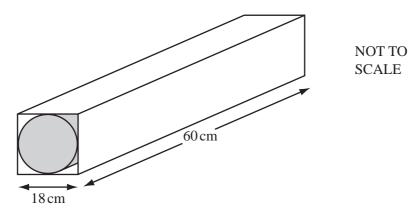
Answer(a)(i)	cm <sup>2</sup>	[2]
--------------	-----------------	-----

(ii) Calculate the volume of the box.

Answer(a)(ii) ...... cm<sup>3</sup> [2]

**(b)** A cylinder with **diameter** 18 cm and length 60 cm just fits inside the box.

For Examiner's Use



(i) Calculate the volume of the cylinder.

Answer(b)(i)	$cm^3$	[2]
--------------	--------	-----

(ii) Find the volume of space outside the cylinder but inside the box.

$$Answer(b)$$
(ii) cm<sup>3</sup> [1]

(iii) Calculate the curved surface area of the cylinder.

Question 10 is printed on the following page.

10	(a)	Write down the	next two term	ns in each of	f the following	ng sequences.	
		(i) 71,	64,	57,	50,	······································	[1]
		<b>(ii)</b> −17,	-13,	-9,	-5,		[2]
	<b>(b)</b>	The <i>n</i> th term of	the sequence	in part (a)	(i) is $78 - 7$	n.	
		Find the value of	of the 15th ter	m.			
	(c)	Write down an	expression fo	r the <i>n</i> th tern		ver(b)	[1]
					Answ	ver(c)	[2]
	(d)	For one value o	f $n$ , both sequ	ences in <b>pa</b>	rt (a) have a	term with the same value.	
		Use parts (b) a	<b>nd (c)</b> to find				
		(i) the value o	of n,				
					Answer(d)(	i) <i>n</i> =	[2]
		(ii) the value o	of this term.				
					Answer	<i>(d)</i> (ii)	[2]

Permission to reproduce items where third-party owned material protected by copyright is included has been sought and cleared where possible. Every reasonable effort has been made by the publisher (UCLES) to trace copyright holders, but if any items requiring clearance have unwittingly been included, the publisher will be pleased to make amends at the earliest possible opportunity.

University of Cambridge International Examinations is part of the Cambridge Assessment Group. Cambridge Assessment is the brand name of University of Cambridge Local Examinations Syndicate (UCLES), which is itself a department of the University of Cambridge.